

Second Quarter 2015 Highlights

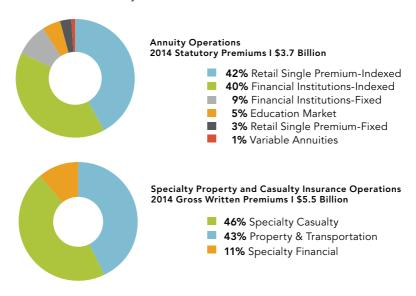


- Net earnings per share of \$1.57; includes \$0.29 per share gain on sale of hotel property
- Record second quarter core net operating earnings \$1.28 per share, up 20% from the comparable 2014 period
- Adjusted book value \$49.63 per share at June 30, 2015
- Full year 2015 core net operating earnings guidance increased to \$5.25-\$5.55 per share

THE STRENGTH OF SPECIALIZATION



American Financial Group is committed to providing insurance products that meet the unique risk management needs of businesses and the financial planning needs of individuals. Its insurance operations, doing business as Great American Insurance Group, are comprised of over 30 niche operations with specialized expertise in the markets they serve.



SECOND QUARTER & FIRST SIX MONTHS OF 2015 AND 2014 & YEAR END HIGHLIGHTS

In millions, except per share data

Three months ended June 30,				Six months ended June 30,			
	2015		2014		2015		2014
\$	115	\$	99	\$	227	\$	190
\$	1.28	\$	1.07	\$	2.54	\$	2.07
\$	141	\$	106	\$	160	\$	209
\$	1.57	\$	1.15	\$	1.79	\$	2.28
Three months ended June 30,				Six months ended June 30,			
	2015		2014		2015		2014
	_0.0						
	1,318	\$		\$	2,514		2,315
\$		\$				\$	2,315 1,753
	\$ \$ \$	ended 2015 \$ 115 \$ 1.28 \$ 141 \$ 1.57 Three ended	ended Jur 2015 \$ 115 \$ \$ 1.28 \$ \$ 141 \$ \$ 1.57 \$ Three meended Jur	\$ 115 \$ 99 \$ 1.28 \$ 1.07 \$ 141 \$ 106 \$ 1.57 \$ 1.15 Three months ended June 30,	ended June 30, 2015 2014 \$ 115 \$ 99 \$ \$ 1.28 \$ 1.07 \$ \$ 141 \$ 106 \$ \$ 1.57 \$ 1.15 \$ Three months ended June 30,	ended June 30, 2015 \$ 115 \$ 99 \$ 227 \$ 1.28 \$ 1.07 \$ 2.54 \$ 141 \$ 106 \$ 160 \$ 1.57 \$ 1.15 \$ 1.79 Three months ended June 30,	ended June 30, 2015 2014 2015 \$ 115 \$ 99 \$ 227 \$ \$ 1.28 \$ 1.07 \$ 2.54 \$ \$ 141 \$ 106 \$ 160 \$ \$ 1.57 \$ 1.15 \$ 1.79 \$ Three months ended June 30,

Book Value Per Share	June 30, 2015	Dec 31, 2014
Excluding Appropriated Retained Earnings	\$ 54.86	\$ 55.65
Excluding Appropriated Retained Earnings and Unrealized Gains/Losses on Fixed Maturities	\$ 49.63	\$ 48.76

EARNINGS PER SHARE | FOR THE YEAR ENDED DECEMBER 31,

AFG's Earnings per Share data for the years ended 2010-2014 is shown here. AFG believes that core net operating earnings is a useful measure for analysts and investors in considering ongoing operating trends for AFG.

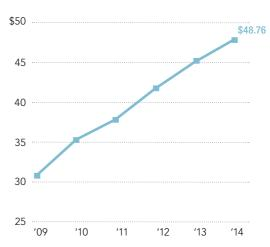


BOOK VALUE PER SHARE | As OF DECEMBER 31,

(Excluding appropriated retained earnings and unrealized gains and losses on fixed maturities)

AFG's overriding goal is to increase long-term shareholder value.

- Book value per share increased 6% during 2014
- Tangible book value was \$45.82 per share at the end of 2014



Our Business Model

AFG's business model is founded on an entrepreneurial approach that allows local decision-making for underwriting, claims and policy servicing in each of its niche operations.

CAPITAL AND LIQUIDITY

In Millions	June 30, 2015	Dec 31, 2014
Total Assets	\$49,424	\$47,535
Statutory Surplus – P&C Group	2,399	2,286
Adjusted Capital – Annuity Subsidiaries (Policyholder Surplus + Asset Valuation Reserve)	1,911	1,822
Cash & Cash Equivalents	1,216	1,343
Ratio of debt to total adjusted capital ^A Including subordinated and secured debt Excluding subordinated and secured debt		

A The ratio is calculated by dividing AFG's long-term debt by its total capital, which includes long-term debt, noncontrolling interests and shareholders' equity (excluding unrealized gains (losses) related to fixed maturity investments and appropriated retained earnings related to managed investment entities).

STATUTORY COMBINED RATIO (COR)



Industry Commercial Lines based on data from A.M. Best

Each business unit designs its own products, builds its own relationships and creates its own unique distribution channels. Centralized business support and investment management functions provide a framework for success.



Great American Insurance Company is rated A+ (Superior) by A.M. Best Company and has maintained a financial strength rating of A (Excellent) or higher since 1908.



RATINGS | PROPERTY & CASUALTY INSURANCE COMPANIES

	A.M. Best	Standard & Poor's	Moody's
Great American Insurance Company	A+ (Superior)	A+	A1
American Empire Surplus Lines Insurance Company	A+ (Superior)	A+	Not Rated
Mid-Continent Casualty Company	A+ (Superior)	A+	Not Rated
National Interstate Insurance Company	A (Excellent)	Not Rated	Not Rated
Vanliner Insurance Company	A (Excellent)	Not Rated	Not Rated
Republic Indemnity Company of America	A (Excellent)	A+	A3
Bridgefield Casualty Insurance Company	A (Excellent)	Α	Not Rated
Bridgefield Employers Insurance Company	A (Excellent)	А	Not Rated
Marketform Limited ¹	A (Excellent)	A+	Not Rated



Great American's P&C Group was selected as one of the Ward's 50® Top Performing Insurance Companies for 2015.

RATINGS | ANNUITY COMPANIES

	A.M. Best	Standard & Poor's	Moody's
Great American Life Insurance Company	A (Excellent)	A+	A2
Annuity Investors Life Insurance Company	A (Excellent)	A+	Not Rated

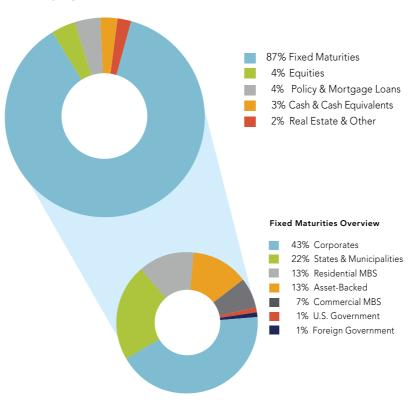
¹Ratings for Marketform Limited are determined by the ratings of Lloyd's. See Lloyd's website for a discussion of these ratings.

This document contains certain statements that may be considered "forward-looking statements" and are based on estimates, assumptions and projections which management believes are reasonable but by their nature subject to risks and uncertainties. The Private Securities Litigation Reform Act of 1995 provides a safe harbor for forward-looking statements. Refer to AFG's filing on Form 10-Q as of June 30, 2015 for more information.

Our investment philosophy is to focus on high-quality investments that maximize returns on a long-term basis, rather than focusing on short-term performance.

INVESTMENT PORTFOLIO | As of June 30, 2015

Carrying Value = \$37.6 billion



- Fixed income investments comprise 94% of the portfolio
- Fixed maturity portfolio is 87% investment grade (97% NAIC 1-2)
- Mortgage-backed securities portfolio is 58% investment grade (98% NAIC 1-2)

More information about our investment portfolio may be found in AFG's Investor Supplement posted on **www.AFGinc.com** under Quick Links – "Quarterly Results."

American Financial Group, Inc. Investor Relations 301 E. Fourth Street, Cincinnati, OH 45202 513 579 6739 / www.AFGinc.com

The service marks used within this report are the property of American Financial Group, Inc. or subsidiaries, including but not limited to, the American Financial Group eagle logo and the word marks "Great American®", "Great American Insurance Group®" and the names of various products and services described within and offered by one of the members of the American Financial Group. For a complete list of all service marks owned by Great American, please visit the website www.AFGinc.com. © 2015 American Financial Group, Inc. All rights reserved. 0199-18-AFG (06/2015)