

Third Quarter 2014 Highlights

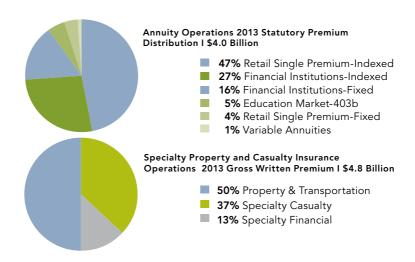


- Record third quarter core net operating earnings of \$1.40 per share; up 32% from the prior year period
- Net earnings of \$1.28 per share include A&E reserve strengthening and realized gains
- Adjusted book value per share of \$48.59; up 6% year-to-date
- Full year 2014 core net operating earnings guidance unchanged at \$4.50 \$4.90 per share

THE STRENGTH OF SPECIALIZATION



American Financial Group is committed to providing insurance products that meet the unique risk management needs of businesses and the financial planning needs of individuals. Its insurance operations, doing business as Great American Insurance Group, are comprised of over 30 niche operations with specialized expertise in the markets they serve.



Third Quarter & First Nine Months of 2014 and 2013 & Year End Highlights

In millions, except per share data

Earnings	Three months ended September 30,		Nine months ended September 30,	
	2014	2013	2014	2013
Core Net Operating Earnings	\$ 127	\$ 97	\$ 317	\$ 268
Core Net Operating Earnings Per Share	\$ 1.40	\$ 1.06	\$ 3.47	\$ 2.94
Net Earnings Attributable to Shareholders	\$ 116	\$ 83	\$ 325	\$ 313
Net Earnings Per Share (Diluted)	\$ 1.28	\$ 0.92	\$ 3.56	\$ 3.44

Insurance Premiums	Three months ended September 30,		Nine months ended September 30,	
	2014	2013	2014	2013
Gross Written Premiums: Specialty P&C	\$ 1,859	\$1,768	\$ 4,174	\$3,734
Net Written Premiums: Specialty P&C	\$ 1,242	\$1,067	\$ 2,995	\$2,520
Statutory Premiums: Annuity	\$ 809	\$1,167	\$ 2,725	\$2,652

Book Value Per Share	September 30, 2014	December 31, 2013
Excluding Appropriated Retained Earnings	\$55.39	\$50.83
Excluding Appropriated Retained Earnings as Unrealized Gains/Losses on Fixed Maturities	nd \$48.59	\$45.90

AFG's overriding goal is to increase long-term shareholder value.

EARNINGS PER SHARE | FOR THE YEAR ENDED DECEMBER 31,

AFG's Earnings per Share data for the years ended 2009-2013 is shown here. AFG believes that core net operating earnings is a useful measure for analysts and investors in considering ongoing operating trends for AFG.

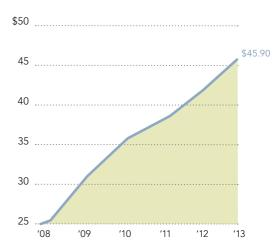


BOOK VALUE PER SHARE | As OF DECEMBER 31,

(Excluding appropriated retained earnings and unrealized gains and losses on fixed maturities)

AFG's overriding goal is to increase long-term shareholder value.

- Book value per share increased 8% during 2013
- Tangible book value was \$43.59 per share at the end of 2013, up 9% from the prior year



Our Business Model

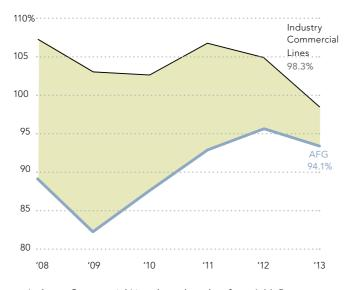
AFG's business model is founded on an entrepreneurial approach that allows local decision-making for underwriting, claims and policy servicing in each of its niche operations.

CAPITAL AND LIQUIDITY

In Millions	Sept 30, 2014	Dec 31, 2013
Total Assets	\$46,552	\$42,087
Statutory Surplus – P&C Group	2,206	1,896
Adjusted Capital – Annuity Subsidiaries (Policyholder Surplus + Asset Valuation Reserve)	1,818	1,661
Cash & Cash Equivalents	1,310	1,639
Ratio of debt to total capital ^A Including subordinated and secured debt Excluding subordinated and secured debt		

A The ratio is calculated by dividing AFG's long-term debt by its total capital, which includes long-term debt, noncontrolling interests and shareholders' equity (excluding unrealized gains (losses) related to fixed maturity investments and appropriated retained earnings related to managed investment entities).

STATUTORY COMBINED RATIO (COR)



Industry Commercial Lines based on data from A.M. Best

Each business unit designs its own products, builds its own relationships and creates its own unique distribution channels. Centralized business support and investment management functions provide a framework for success.



Great American Insurance Company is rated A+ (Superior) by A.M. Best Company and has maintained a financial strength rating of A (Excellent) or higher since 1908.



RATINGS | PROPERTY & CASUALTY INSURANCE COMPANIES

	A.M. Best	Standard & Poor's	Moody's
Great American Insurance Company	A+ (Superior)	A+ (Strong)	A1 (Good)
American Empire Surplus Lines Insurance Company	A+ (Superior)	A+ (Strong)	Not Rated
Mid-Continent Casualty Company	A+ (Superior)	A+ (Strong)	Not Rated
National Interstate Insurance Company	A (Excellent)	Not Rated	Not Rated
Vanliner Insurance Company	A (Excellent)	Not Rated	Not Rated
Republic Indemnity Company of America	A (Excellent)	A+ (Strong)	A3 (Good)
Bridgefield Casualty Insurance Company	A (Excellent)	A (Strong)	Not Rated
Bridgefield Employers Insurance Company	A (Excellent)	A (Strong)	Not Rated
Marketform / Lloyd's Syndicate	A (Excellent)	A+ (Strong)	Not Rated



Great American's P&C Group was selected as one of the Ward's 50[®] Top Performing Insurance Companies for 2014.

RATINGS | ANNUITY COMPANIES

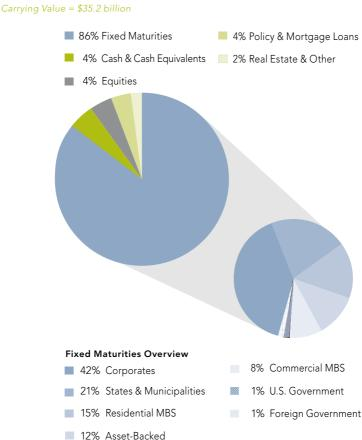
	A.M. Best	Standard & Poor's	Moody's
Great American Life Insurance Company	A (Excellent)	A+ (Strong)	A2 (Good)
Annuity Investors Life Insurance Company	A (Excellent)	A+ (Strong)	Not Rated

This document contains certain statements that may be considered "forward-looking statements" and are based on estimates, assumptions and projections which management believes are reasonable but by their nature subject to risks and uncertainties. The Private Securities Litigation Reform Act of 1995 provides a safe harbor for forward-looking statements. Refer to AFG's filing on Form 10-Q as of September 30, 2014 for more information.

Our investment philosophy is to focus on high-quality diversified, liquid investments and to maximize returns on a long-term basis.







- Fixed income investments comprise 94% of the portfolio
- Fixed maturity portfolio is 86% investment grade (97% NAIC 1-2)
- Mortgage-backed securities portfolio is 58% investment grade (97% NAIC 1-2)

More information about our investment portfolio may be found in AFG's Investor Supplement posted on www.AFGinc.com under Quick Links — "Quarterly Results."

American Financial Group, Inc. Investor Relations 301 E. Fourth Street, Cincinnati, OH 45202 513 579 6739 / www.AFGinc.com

The service marks used within this report are the property of American Financial Group, Inc. or subsidiaries, including but not limited to, the American Financial Group eagle logo and the word marks "Great American®", "Great American Insurance Group®" and the names of various products and services described within and offered by one of the members of the American Financial Group. For a complete list of all service marks owned by Great American, please visit the website www.AFGinc.com. ©2012-2014 American Financial Group, Inc. All rights reserved. 0199-15-AFG (11/2014)